

Remember to always **THINK SMART** when using your iPad online!



Scan the QR code to visit our Academy webpage for help with your iPad and more top tips for staying safe online!

<u>iPad Pupil Voice</u>



Scan the QR code, login and let us know how you are finding your iPad!

We will try our best to answer any of your questions in school!





iPad Initiation Checklist



Are you ready for the new way of working?

Name:							

Class:







Using my iPad in School:



Use the folders in Seesaw to organise my learning journal by subject area.



Upload and of practical activities I complete (e.g. those not in my book).



Use the 💚 to record over my work and explain my learning verbally, using the sentence stems provided by my teacher.

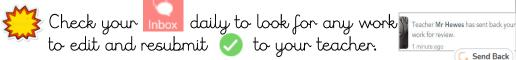


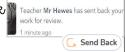
Screenshot or Screen Record any learning I do on my iPad (outside of Seesaw) and upload this to my journal.







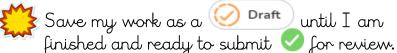




Click on any Notifications in your Inbox to Well done - you found some pronouns (I, we, they, ...). reply to comments about your learning.















Using my iPad at Home:



Check for any Activities to be completed at home. Read the instructions carefully before clicking (+) Add Response (to begin.



Submit , or as evidence of your homework tasks on the 'Half-Termly Homework Grid, shared in Activities





Use the Virtual Classroom to access our other remote learning platforms (e.g. Purple Mash, MyOn, AR, ŤT'Rock Stars).





Click on the noticeboard within the Virtual Classroom to view the Topic Knowledge Organiser and our halftermly 'What We Are Learning About....





 \S Share the learning you are PROUD of with your grown-ups at home,







