# Reception and Year 1 Phonics and Reading Parent Workshop

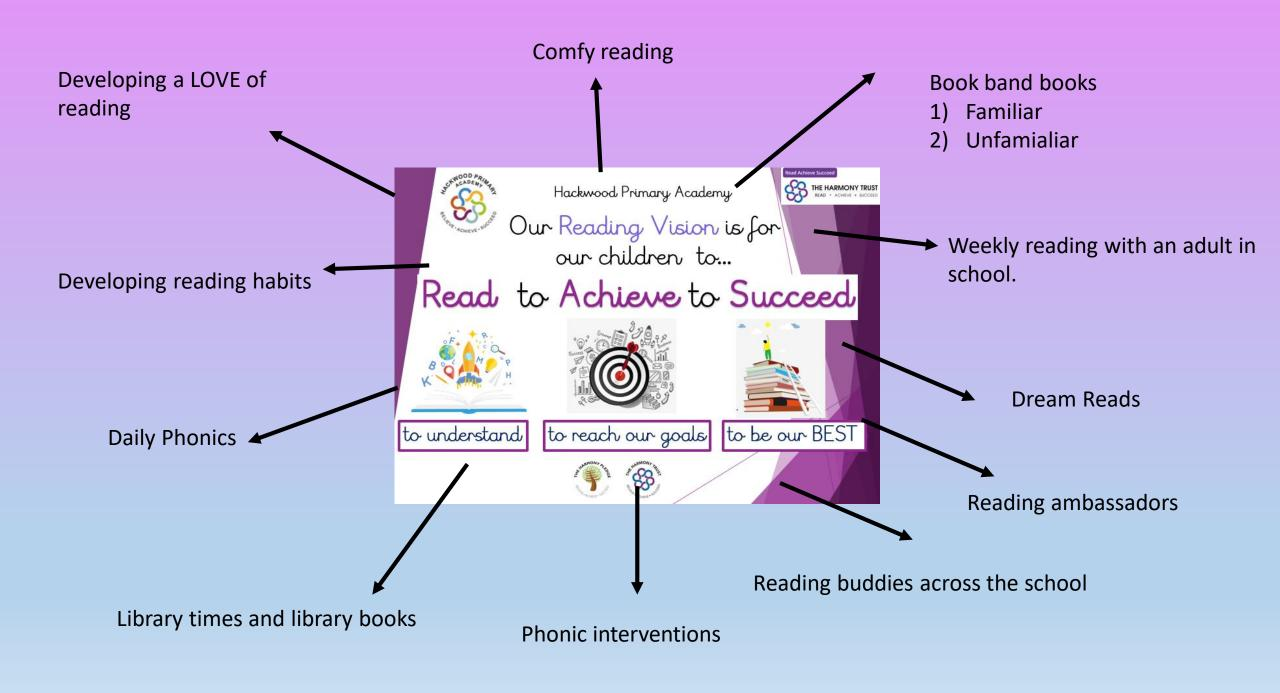






#### Aims of the session

- To understand the importance of early reading and what this looks like at Hackwood and the skills involved in learning to read.
- To know a range of strategies to support your child to read.
- To have an understanding of phonics to help early reading
- To discuss what can you do at home to help your child become a successful reader?



#### Phonetically decodable books - Book band books!

Colour	School / Year Group Expectation			
Lime				
White	Accelerated			
Gold	Reader			
Purple	ricadei			
Turquoise	End of Year 1			
Orange				
Green				
Blue				
Yellow	End of Reception			
Red				
Pink (dark)				
Pink (light)				

### Familiar book: EASY READING MAKES READING EASY!

- Phonemes they have been taught in phonic lessons
- Read with support from an adult
- Have an understanding of the books meaning/ story line

#### **UN familiar book:**

- A book they may have not read with support
- New phonemes
- Unfamiliar words

How to effectively reading with a child...

Steps to Succeed	
1	Choose the book and 'book talk' Familiar book or unfamiliar book (library, comic, magazine etc)
2	Look at the pictures, key words, unfamiliar words before starting to read
3	Supportive reading – It's not a test. Phonemes, key words, echo reading, listening.
4	Checking understanding and engagement - VIPERS
5	Model reading, shared reading and echo reading The 6 P's

#### What is phonics?

Phonics is .....



the awareness of how spoken sounds (phonemes) link to letters (graphemes).



Hear it!

#### Learning to read at Hackwood is a Multisensory approach!



Say it!





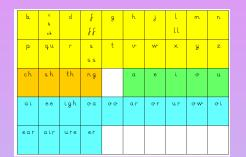
See it!





Act it!

#### Find it!







#### What does a phonics lesson look like?

Revisit





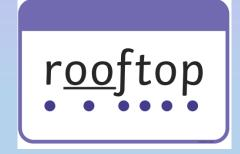




Practise



Apply



Ь	c k ck	d	} }	Я	h	j	l ll	m	n
P-	q, u	r	s s s	t	<i>\</i>	W-	×	y	z
ch	s.h	th	n g		a	е	į	σ	u
ai	ee	igh	σα	σσ	ar	σr	ur	σw	σi
ear	air	ure	er						

You put a shampoo sandwich in my lunchbox.

ABC

#### **Phonic Vocabulary**

Consonant digraphs

Ь	c k	d	f	д	h	j	l	m	n
	ck		ff				ll		
P.	q, u	r	s	t	5	W-	×	у	z
			s.s.						
ch	s.h	th	n g		а	е	i	σ	u
ai	ее	igh	σα	σσ	ar	σr	ur	σw	σi
ear	air	ure	er						

Consonants

Short vowels

Long vowel phonemes and R controlled vowels

There is a copy of this in your child's reading diary for you to use at home!



## Your child's phonic journey.









More graphemes and phonemes!


Stamina!

Comprehension!




- 1. Encourage digraphs/trigraphs spotting in a word first.
- 2. We need to dot and dash

Have a go at identifying the digraphs and trigraphs for yourself!









threw






#### Our aim is for children at the end of year one to be able to:

Know all 40+ phonemes

Use phonic knowledge to smoothly blend to read whole words and alien words.

Speedy recognition of common exception words.

Begin to develop expression and pace - 60 words a minute.



Achieved by

The children have a 30 minute phonic lesson everyday.

Taught and tested regularly on their recognition of Year One common exception words that are situated in the front of their reading record.

Given two reading books – familiar book to develop speed and confidence and an unfamiliar book to practise their phonic skills.

**Regular home practise x 4weekly** 

#### What can you do to help your child at home?

- Help them learn the graphemes.
- Practise phase words.
- Help them to learn by sight the Tricky and Common Exception words




- Familiar and unfamiliar book
- EASY READING MAKES READING EASY!

Bedtime stories are still very important!

READING IS WORTHWHILE!





Phase 5 words
Please help your child learn to read these words by sight.

Oh their people


Mr Mrs looked called

asked would

should could







#### **Common exception**

#### words

- They are taught in class regularly.
- Need to be learnt by sight.
  - Helps build fluency.
  - Find them in your child's reading record.

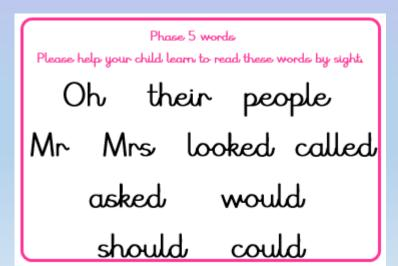
Please help your child learn to read these words by sight
he she we me
be you was
they my are
all her

# Please help your child learn to read these words by sight. said like do so come some were there little one when out what

Phase 3 words

no

Please help your child learn to read these words by sight.



Please help your child learn to read these words by sight water through different where work any who mouse eyes

laughed once because please

again many friends thought

Phase 5b words



#### Tops tips to help your child to blend.

- Sound talk words and see if they can blend orally without seeing any words.
   Eg It's time to go to b-e-d!
- Listen out for your child adding uh at the end of the sound. M u duh
- Ask you child to point to the graphemes as they read.
   Repeat it three times to hear the word.
- Ask them to sing the vowel sound in the middle of the word. b-oa-t







#### The 6 P's for developing fluent reading.

#### Pitch:



Listen to the musicality when reading. How does the tone and intonations change?

#### Power:



Strength in the reading voice. How does the volume and emphasised words.

#### Pace:



How does the **speed** and **rhythm** change when reading?

#### Punctuation



How the marks on the page that the author has used to help read the passage.

#### Passiona



Showing emotions when reading, Showing empathy and sympathy.

How do you show a love of reading?

#### Pause:



Knowing when to read and when not to read.

#### Phonic screening test in year one.

https://www.youtube.com/watch?v=W4q-AGktBIM


June 2023

Read 20 real words and 20 alien words by a teacher they know.

Pass mark is normally 32 correctly.

No time limit and the teacher will stop the test if your child is struggling.

You will be informed whether you child has passed the test. Any children who have not passed will retake the test in Year 2.



#### DON'T WORRY,

The children are assessed regularly each term and will be well prepared for this test by their class teacher.

### The power of helping your child read. It's not too late to make a change!

Read! Achieve! Succeed!



